ProScene WUXGA installation projector WU615T

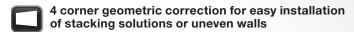


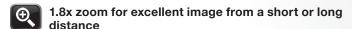
Bright projection with installation and network control flexibility

AVAILABLE AT DIGITAL CINEMA









360-degree, portrait projection, vertical/horizontal keystone and lens shift for flexible applications

Full control over LAN and RS-232 using Crestron, IP Link, Extron PJ-Link and telnet

Integrated HDBaseT for long remote installations



















The WUXGA Optoma WU615T is a bright 6,500 ANSI lumens projector perfect for professional installations in large corporate environments and houses of worship. DLP projection technology ensures accurate colors, excellent contrast and vivid images for an outstanding visual experience.

Advanced installation adjustments, like four corner corrections, horizontal and vertical lens-shift and keystone enables guick setup and easy usability from any angle and on uneven surfaces with the Optoma WU615T. The 1.8x zoom lens provides an adjustable 1.2-2.16:1 throw ratio to easily adjust the projected image for flexible installations.

Robust input options on the Optoma WU615T include HDMI with MHL technology and HDBaseT for connectivity to a wide range of high-definition devices and extended cable distances without loss of image fidelity. An Eco+ lamp power management mode enhances energy efficiency for environmentally friendly operation.

CONNECTIVITY (May require optional accessories)

















Camcorders

Apple TV®

Chromecast™

OPTICAL/TECHNICAL SPECIFICATIONS


Display Technology	Single 0.65" WUXGA DLP® Technology by Texas Instruments
Native Resolution	WUXGA (1920x1200)
Maximum Resolution	WUXGA (1920x1200)
Brightness	6500 ANSI lumens
Contrast Ratio	10,000:1
Displayable Colors	1.07 billion
Lamp Life and Type*	3000/2000 (ECO/Bright)
Lamp Type	465W
Projection Method	Front, rear, ceiling mount, table top
Keystone Correction	+/-40% vertical & horizontal
Lens Shift	+/-25% vertical, +/-10% horizontal
Uniformity	85%
Offset	100%-120%
Aspect Ratio	16:10 (native), 16:9 and 4:3 compatible
Throw Ratio	1.2-2.16:1
Projection Distance	4.3' - 26.25'
Image Size	27.9"-301.8"
Projection Lens	F=17.63-31.36mm, manual focus
Optical Zoom	1.8x
Digital Zoom	0.8 - 2.0x
Audio	2 x 10 watt speakers
Noise Level	37dB/39dB (ECO/Active)
Remote Control	IR
Operating Temperature	41–104°F
Power Supply	AC input 100 - 240V, 50 - 60 Hz, auto-switching
Power Consumption	560W typical, 645W max (Bright), 445W typical, 510W max (Eco), <0.5W (Standby) @ 110V AC
High Altitude	Operating temperature at sea level 10,000 feet = 73.4F max; must manually switch to high altitude mode at 5,000 feet

COMPATIBILITY SPECIFICATIONS

Computer Compatibility	UXGA, SXGA+, HD, WXGA, XGA, SVGA
Video Input Compatibility	PAL SECAM 576i/p, NTSC 480i/p, HD 720p/1080i/1080p
3D Compatibility [†]	Side-by-side:1080i50 / 60, 720p50 / 60 Frame-pack: 1080p24, 720p50 / 60 Over-under: 1080p24, 720p50 / 60
3D Support	Yes
Vertical Scan Rate	24~ 85 Hz (120Hz for 3D feature)
Horizontal Scan Rate	15.375~91.146 KHz
I/O Connection Ports	2xHDMI-in, DisplayPort, VGA-in, HDBaseT, composite in, S-Video in, Mic in (3.5mm), audio in (3.5mm), audio in (RCA), audio out (3.5mm), 3D SYNC out, power, USB Type A (power), 12V trigger, control (RJ45 and RS-232C)

PHYSICAL SPECIFICATIONS

Security	Kensington Lock, password protection
Weight	14 lbs.
Dimensions (W x H x D)	16.7" x 13.5" x 6.3"



Warranty

3-year Optoma Express Service, 1-year on lamp

What's in the Box

WU615T projector, AC power cord, remote control, batteries, multilingual CD-ROM, user's manual, quick start guide and warranty card

Optional Accessories

Universal ceiling mount, DLP® Link™ 3D glasses, HDBaseT transmitter

Accessory Part Numbers

Lamp: BL-FU465B Remote: BR-5001C

DLP® Link™ 3D glasses: ZD302 4K100TX HDBaseT transmitter

Universal ceiling mount: OCM815B, OCM815W, OCM818B-RU, OCM818W-RU,

BM-5001U

Wireless accessories: HDCast PRO - BLACK

UPC 796435 44 189 0



www.OptomaUSA.com