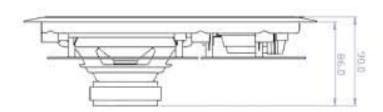


## PI-W6 Wall Speaker



The PI-W6 is a more traditional rectangular

bars for easy installation in cavity or solid

masonry walls.

wall-mount speaker, ideal for

Home Cinema or multi-room

stereo installations. Once again,

featuring the pivoting tweeter pod

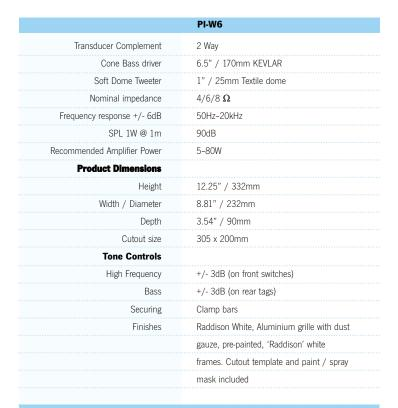
and having adjustable sensitivity

It's diminutive size belies the significant power capable of being produced - enough to deliver the most challenging score or soundtrack with

3dB of level, this model also features clamp

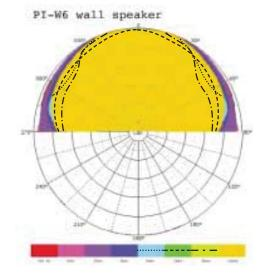
for each of the drive units within

breathtaking ability.









This model is supplied in pairs